

DCJ Quarterly Statistical Report on services for children and young people - January-March 2022



Quarter to display

reports reported in the quarter,

- 8.8% were classified as other.

January-March 2022

A total of **92,421** child and young person concern reports were received in the January to March 2022 quarter. Of these concern

- **59.9%** met the risk of significant harm (ROSH) threshold,

- 31.3% were assessed as not meeting the ROSH threshhold, and

Text Version

Reporter Agency

2nd dashboard ▶

3rd dashboard ▶ ▶

Jan-Mar 2022

Oct-Dec 2021

Responding to child and young person concern reports

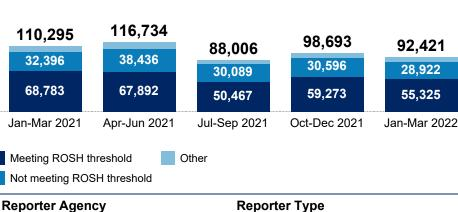


Child and young person concern reports received from reporter agencies and how these reports were classified

Reporter Type

Helpline Assessment Outcome ΑII

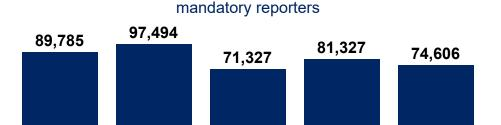
Chart 1: Child and young person concern reports





What were the primary Helpline assessed issues reported from mandatory reporter agencies?

Primary Helpline Assessed Issue ΑII Chart 2: Child and young person concern reports from



ΑII



Assessment of child and young person concern reports to determine if they meet the statutory ROSH threshold

There were **55,325** ROSH reports in the January to March 2022 quarter. This is equivalent to a decrease of 6.7% from the previous quarter.

The DCJ Child Protection Helpline received 74,606 child and

young person concern reports in the January to March 2022 quarter.



Compared with the same quarter last year of 68,783, this represents a decline of 19.6%.

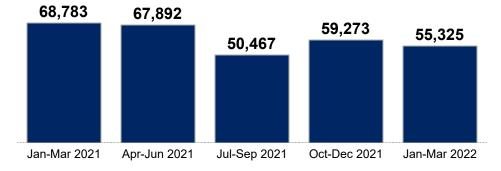
Primary Helpline Assessed Issue

Apr-Jun 2021

Jan-Mar 2021

Chart 3: **ROSH reports** by primary Helpline assessed issue

Jul-Sep 2021





Determining a response time for **ROSH reports** from mandatory and non-mandatory reporters

Of the 55,325 ROSH reports reported to the DCJ Child Protection Helpline in this quarter,

9,023 reports were classified as requiring a response in 24 hours **25,317** reports were classified as requiring a response in 72 hours **18,048** reports were classified as requiring a response in 10 days.



Reporter Agency

Response Priority*

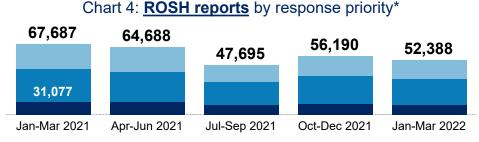


Chart 5: Children and young people involved in concern

* This excludes other/NA response priorities.

Reporter Type

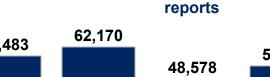


How many children and young people were involved in child and young person concern reports?

There were **51,216** children and young people involved in concern reports in the January to March 2022 quarter, a decrease of **5.8%** from the previous quarter.



Compared with the same quarter last year of **58,483**, this is a decrease of 12.4%.



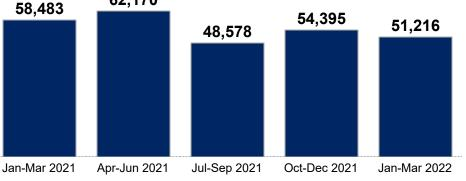


Chart 6: Children and young people involved in ROSH reports by Aboriginality

34,311

Jul-Sep 2021

40,096

Oct-Dec 2021

37,663

Jan-Mar 2022



How many **children and young people** were involved in ROSH reports?

A total of **37,663** children and young people involved in ROSH reports in the January to March 2022 quarter. This translates to a decline of **6.1%** from the previous quarter.

(All)

Aboriginality

44,419

Jan-Mar 2021

When compared with the same quarter in the previous year of **44,419**,

Child and young person **contacts** by mandatory reporters to the DCJ Child Protection Helpline

person contacts in the January to March 2022 quarter. This represents

a decrease of **7.2%** or **2,640** contacts, when compared with the previous quarter. Compared with the same quarter last year of

39,719, this is a decrease of **14.9%** or **5,931** contacts.

this is a decrease of **15.2%** or **6,756** children and young people.

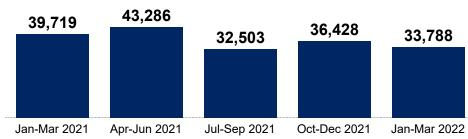
The DCJ Child Protection Helpline received 33,788 child and young

Reporter Type Reporter Agency

Apr-Jun 2021

45,007

Chart 7: Child and young person concern **contacts** by mandatory reporters



- 1. Data source: KiDS/MDS Corporate Information Warehouse (CIW) for data before 2017-18. 2. Data source: ChildStory/MDS - Corporate Information Warehouse (CIW) for data after 2017-18.
- 3. Data for Brighter Futures, Intensive Family Preservation and face-to-face assessments are not available after 2017-18. 4. Data for non-Aboriginal children and young people also include children and young people with the Aboriginality status not stated. 5. Small numbers (e.g., <5) have been suppressed to protect privacy and avoid client identification.
- 6. NP: Not published.



DCJ Quarterly Statistical Report on services for children and young people - January-March 2022



Quarter to display

January-March 2022

Text Version

◆ 1st dashboard

3rd dashboard ▶

Keeping children and young people safe

Children and young people entering care during the quarter

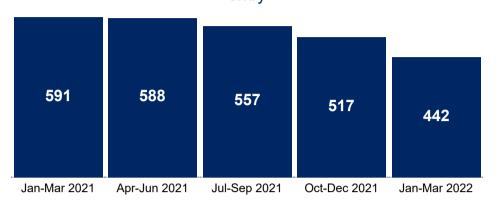


A total of **442** children and young people entered OOHC⁷ in the January to March 2022 quarter. This represents a reduction of **14.5%** or **75** children and young people. when compared with the previous quarter.

When compared with the same quarter last year of **591** children and young people entering care, this is a decrease of 25.2% or 149 children and young people.

Age at entry ΑII

Chart 1: Children and young people entering OOHC⁷ by age at



How many children and young people exited OOHC⁷ during the quarter?

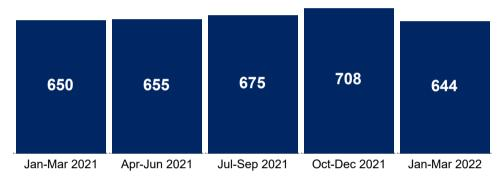


There were **644** children and young people exiting OOHC⁷ in the January to March 2022 quarter. This is a decrease of 9.0% or 64 children and young people from the previous quarter.

Compared with the same quarter last year of 650 children and young people exiting OOHC7, this is a decrease of **0.9%** or **6** children and young people.

Age at exit

Chart 2: Children and young people exiting OOHC⁷ by age at exit



Children and young people in need of care and protection by case management responsibility

There were **13,151** children and young people in statutory OOHC⁷ at 31 March 2022. Of these 13,151 children, **44.7%** or **5,885** were Aboriginal children and young people.

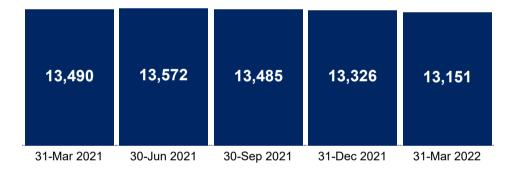
* This measure was reported by placement provider up to Q3 2020-21 (Jan-Mar 2021). From Q4 2020-21 (Apr-Jun 2021), this breakdown was replaced by case management responsibility. The data may not be comparable across these periods. Please use with caution.

Aboriginality

ΑII

Case management responsibility

Chart 3: Children and young people in statutory OOHC⁷ by Aboriginality and case management responsibility* at quarter end



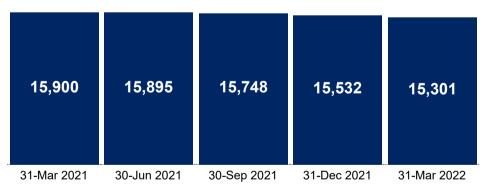
Placement of children and young people in need of care and protection



At 31 March 2022, a total of **15,301** children and young people were in OOHC7. This means a decrease of 3.8%, when compared with 15,900 reported at the same quarter end last year.

Placement Type

Chart 4: Children and young people in OOHC⁷ by placement type at quarter end



Note:

- 1. Data source: KiDS/MDS Corporate Information Warehouse (CIW) for data before 2017-18.
- 2. Data source: ChildStory/MDS Corporate Information Warehouse (CIW) for data after 2017-18. 3. Data for Brighter Futures, Intensive Family Preservation and face-to-face assessments are not available after 2017-18.
- 4. Data for non-Aboriginal children and young people also include children and young people with the Aboriginality status not stated.
- 5. Small numbers (e.g., <5) have been suppressed to protect privacy and avoid client identification.
- NP: Not published.
- 7. View definitions of specific forms of out-of-home care.



DCJ Quarterly Statistical Report on services for children and young people - January-March 2022



Quarter to display

January-March 2022

Text Version

◀ 1st dashboard

◄ 2nd dashboard

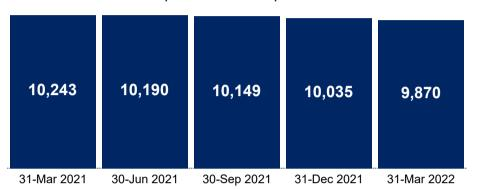
Stable and nurturing environments for children and young people

Better placements and matching for children and young people in care

At 31 March 2022, there were **9,870** children and young people in OOHC with fewer than three placements.

This is equivalent to a decrease of **1.6%** or **165** children and young people from the end of the previous quarter.

Chart 1: Children and young people in OOHC⁷ with fewer than three placements at quarter end



Alternate permanent placement solutions for children and young people in need of care and protection

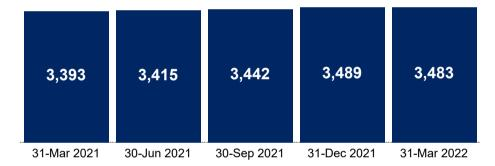
A total of **3,483** children and young people were on Guardianship Orders at 31 March 2022.

This is similar to the result of the previous quarter.

Age group

AboriginalityAll children and young people

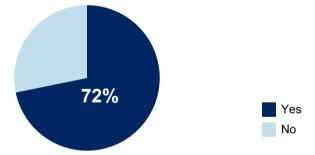
Chart 2: Number of children and young people on Guardianship
Orders by Aboriginalty and age group



Placement of Aboriginal children and young people with extended family

At 31 March 2022, **72%** of Aboriginal children and young people in care were placed with a relative or an Aboriginal carer.

Chart 3: Aboriginal children and young people in OOHC⁷ placed with a relative or an Aboriginal carer - 31 March 2022



Note:

- 1. Data source: KiDS/MDS Corporate Information Warehouse (CIW) for data before 2017-18.
- Data source: ChildStory/MDS Corporate Information Warehouse (CIW) for data after 2017-18.
 Data for Brighter Futures, Intensive Family Preservation and face-to-face assessments are not available after 2017-18.
- 4. Data for non-Aboriginal children and young people also include children and young people with the Aboriginality status not stated.
- 5. Small numbers (e.g., <5) have been suppressed to protect privacy and avoid client identification.
- NP: Not published.
 View definitions of specific forms of out-of-home care.